LOOK	INTERNATIONAL JOURNAL OF ENVIRONMENTAL & SCIENCE EDUCATION
ACADEMIC PUBLISHERS	2016, VOL. 11, NO. 18, 12361-12366
OPEN ACCESS	

Recrystallization of Gypsum Particles

Khans Bertram Fisher^a, Khans Rikhert^a, Alexandr Burianov^b and Valeria Strokova^b

^aBauhaus-Universität Weimar, Weimar, GERMANY; ^bBelgorod State Technological University named after V.G.Shoukhov, Belgorod, RUSSIA

ABSTRACT

This article explores the possibility of use of dynamic metamorphism processes for the synthesis of products from natural gypsum. The recrystallization of gypsum is described, i.e, the process of continuous growth of large crystals due to the dissolution of fine crystals in a polydispersed suspension called the "maturation" of crystals.

KEYWORDS

Gypsum, recrystallization of gypsum particles, dynamic metamorphism, compaction, calcium sulfate dihydrate

ARTICLE HISTORY Received 25 September 2016 Revised 27 October 2016 Accepted 9 December 2016

Introduction

For the development of innovative building materials and technologies for their production it is necessary to use a variety of fundamental research, interdisciplinary and transdisciplinary approaches (Bazhenov, Demianova & Kalashnikov, 2006; 2012; Lesovik, Ginzburg & Volodchenko, 2014; Kaprielov et al., 2006).

It is known that building composites have analogues among the rocks: finegrained concrete - sandstone, glass - obsidian, concrete on a large aggregate - a conglomerate, and so on (Bataiev, Chernysheva & Saidumov, 2015; Bazhenov & Falikman, 2001; Kaprielov, Sheinfeld & Kardumian, 2010; Lesovik, 2014; GOST P 56178-2014, 2014; Perianez, 2005).

One type of geological processes is metamorphism that occurs due to effects on the rocks (in particular, sedimentary ones) of high pressures and temperatures, and sometimes of high pressures alone, such as dynamic metamorphism (Gridchin, Pogorelov & Lesovik, 2000; Lesovik, Pogorelov & Strokova, 1999; Murtazaev et al., 2015a; 2015b).

The man-made analogue of dynamic metamorphism is compaction (Lesovik, 2015). This technology is used in the production of ceramic and concrete products,

CORRESPONDENCE Khans Bertram Fisher 🛛 hans-bertram.fischer@uni-weimar.de

© 2016 Fisher et al. Open Access terms of the Creative Commons Attribution 4.0 International License (http://creativecommons.org/licenses/by/4.0/) apply. The license permits unrestricted use, distribution, and reproduction in any medium, on the condition that users give exact credit to the original author(s) and the source, provide a link to the Creative Commons license, and indicate if they made any changes.

sand-lime bricks, etc. In this article we consider the use of such processes for the synthesis of products from natural gypsum.

From the literature it is known that a recrystallization phenomenon occurs in the wet gypsum samples (El-Didamony, El-Afi & Elwan, 2002; Erdogan, Demirbas & Gene, 2004; Rzeczycka et al., 2001; Singh, 2003; Olmez & Yilmaz, 1988). This process of the continued growth of large crystals, associated with the dissolution of fine crystals in a polydispersed suspension, is called the "maturation" of crystals.

The finest particles, such as the formed buds, are characterized by a large tendency to dissolution due to the surface tension. It is explained by the strong curvature of the surface, which leads in the conditions of constant surface tension to a higher internal pressure of the particles. Thus, fine particles have higher equilibrium solubility (Jarosinski, 1994; Singh, 2002; Al-Masri & Al-Bich, 2002; Altum & Sert, 2004; Arocena, Rutherford & Dudas, 1995).

In particularly reactive sites of the crystals (defects in a crystal lattice, corners and edges of crystals) the dissolution process proceeds more rapidly, which also causes the formation of a slightly supersaturated solution with respect to calcium sulfate dihydrate. Its ions [Ca2+] and [SO42-] join bigger hypsum crystals. The process of extension takes place.

In this regard, the question arises whether the hardening of densely packed particles of gypsum (calcium sulfate dihydrate) in a wet environment is possible.

Methodological framework

Methods are based on fundamental research on the theory of crystallization and solidification of natural gypsum and summarizes the advanced experience in the development and application of composite (filled) binders based on it.

Results and Discussion

The following samples were received (diameter: 40 mm, height: 40 mm) from ground natural gypsum by pressing. Production and storage under the following conditions:

— The weight ratio of moisture (water) to gypsum	4,07,0 %		
— Plasticizer additive (in regards to gypsum)	0,00,1 %		
— Pressure of compaction	50100 MPa		
— Waiting time of samples (recrystallization)	17 d		
— Temperature of samples storage	520 º C		

Figures 1 and 2 show the effect of the particle size and temperature on the solubility of calcium sulphate dihydrate.

00 INTERNATIONAL JOURNAL OF ENVIRONMENTAL & SCIENCE EDUCATION

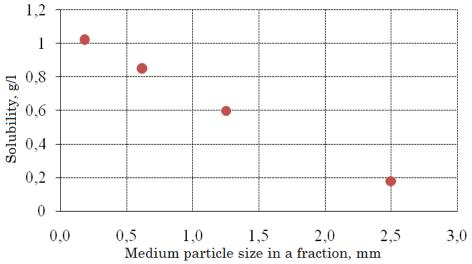


Figure 1. The dependence of the solubility of gypsum on particle size (Bazhenov et al., 2012; Lesovik, Ginzburg & Volodchenko, 2014)

The influence of various factors on the strength at compaction of gypsum samples is indicated in the following table.

Figure 3 clearly shows the dependence of the strength of the individual factors. The biggest effect among the five factors is caused by the pressure of compaction. At the same time, the bigger the pressure, the bigger the strength. The strength is also influenced, but to a lesser extent, by the ratio of water and gypsum and amount of the plasticizer in water. For these 2 factors it is characteristic that their strength increases with reduction. The time and temperature under these conditions do not significantly affect the process of hardening of gypsum particles. The mutual influence exists between the water-gypsum ratio and pressure of compaction.

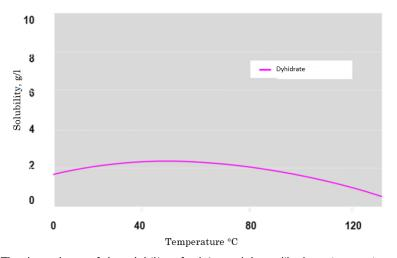


Figure 2. The dependence of the solubility of calcium sulphate dihydrate (gypsum) on temperature

Table1. Effect of various factors on the strength on the pressure of gypsum samples

Nº	Ratio water: gypsum [%]	Plasticizer content [%]	Pressure of compaction [MPa]	Time of storage [days]	Tempera- ture of storage [°C]	Strength under compaction [MPa]
1	7,00	0,00	50	1	5	11,3
2	7,00	0,10	50	7	5	10,5
3	7,00	0,10	50	1	20	10,0
4	4,00	0,10	50	7	20	12,7
5	4,00	0,00	100	1	5	21,2
6	4,00	0,00	50	7	5	13,0
7	7,00	0,00	100	1	20	15,2
8	7,00	0,00	50	7	20	11,6
9	7,00	0,10	100	7	20	13,5
10	4,00	0,00	50	1	20	12,2
11	7,00	0,10	100	1	5	14,1
12	4,00	0,10	100	7	5	19,4
13	4,00	0,00	100	7	20	21,5
14	4,00	0,10	50	1	5	11,1
15	4,00	0,10	100	1	20	18,2
16	7,00	0,00	100	7	5	16,9
-	А	В	C	D	E	-

Figure 3 clearly shows the dependence of the strength of the individual factors. The biggest effect among the five factors is caused by the pressure of compaction. At the same time, the bigger the pressure, the bigger the strength. The strength is also influenced, but to a lesser extent, by the ratio of water and gypsum and amount of the plasticizer in water. For these 2 factors it is characteristic that their strength increases with reduction. The time and temperature under these conditions do not significantly affect the process of hardening of gypsum particles. The mutual influence exists between the water-gypsum ratio and pressure of compaction.

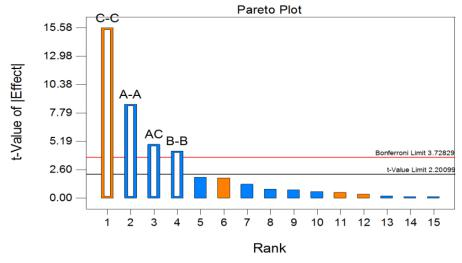


Figure 3. Pareto chart to identify significant factors

Figure 4 gives the possibility to predict the hardening of gypsum particles, depending on the pressure of compaction and water-gypsum pressure. In the above ranges the increase of strength is possible by almost two-fold: from 12 MPa to 20 MPa.

00 INTERNATIONAL JOURNAL OF ENVIRONMENTAL & SCIENCE EDUCATION

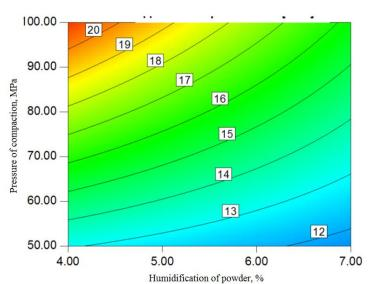


Figure 4. The strength at compaction of the samples from the pressed gypsum particles depending on the moisture content of the material and pressure of compaction (test conditions: storage temperature of samples: 20 °C, storage time: 7 days, without the use of a plasticizer)

Subsequent electronic and microscopic images (Figure 5) show the "merging" of certain gypsum particles that contribute to hardening of the samples.




Figure 5. Merging of gypsum particles of the pressed samples (conditions: ground natural gypsum, pressure of compaction 100 MPa, water-gypsum ratio -0,09, storage in closed containers - 7 days)

Conclusion

Thus, it is possible to get quite a strong structure

through the method of compaction. Moreover, the higher

the strength, the higher the pressure of compaction and the lower the humidity of the powder (in the examined range). The best results have been achieved at a pressure of 100 MPa and humidity of gypsum powder of 9%. Other studied factors do not have a considerable effect on hardening.

Disclosure statement

No potential conflict of interest was reported by the authors.

Notes on contributors

Khans Bertram Fisher, PhD, deputy head of the department Building materials at the Bauhaus-Universität Weimar, Weimar, Germany.

Khans Rikhert, PhD, professor at the Bauhaus-Universität Weimar, Weimar, Germany.

Alexandr Burianov, PhD, professor at the Belgorod State Technological University named after V.G.Shoukhov, Belgorod, Russia.

12365

Valeria Strokova, PhD, head of Materials science and materials technology department at the Belgorod State Technological University named after V.G.Shoukhov, Belgorod, Russia.

References

- Al-Masri, M.S. & Al-Bich, F. (2002). Polonium-210 distribution in Syrian phosphogypsum. Journal of Radioanalytical and Nuclear Chemistry, 25, 431-435.
- Altum, L.A. & Sert, Y. (2004). Utilization of weathered phosphogypsum as set retarder in Portland cement. *Cement and Concrete Research, 34,* 677-680.
- Arocena, J.M., Rutherford, P.M. & Dudas, M.J. (1995). Heterogeneous distribution of trace elements and fluorine in phosphogypsum by-product. *The Science of the Total Environment, 162,* 149-160.
- Bataiev D.K, Chernysheva, N.V. & Saidumov, M.S. (2015). Fine grainedcellular concrete creep analysis technique with consideration forcar-bonation. *Modern Applied Science*, *9*(*4*), 233-245.
- Bazhenov, Yu.M. & Falikman, V.R. (2001). New age: new efficient concrete and technology. Materials of the 1st All-Russian conference. Moscow, 254-258.
- Bazhenov, Yu.M., Garkina, I.A., Danilov, A.M. & Korolev, E.V. (2012). System analysis in building materials science. Moscow: MGSU.
- Bazhenov, Yu.M. Demianova V.S. & Kalashnikov V.I. (2006). Modified concrete of high quality. Moscow: ASV.
- El-Didamony, H., El-Afi, S.A. & Elwan, M.M. (2002). Influence of substitution on natural gypsum by phosphogypsum on the properties of Portland cement. *Sil. Ind.*, 67(1-2), 59-67.
- Erdogan, A., Demirbas, A. & Gene, H. (2004). Utilization of weathered phosphogypsum as set retarder in Portland cement. *Cement and Concrete Research*, *34*, 677-680.
- GOST P 56178-2014. (2014). Organic and mineral modifiers of the type MB for concrete, mortar and dry mixes. Moscow: Standartinform.
- Gridchin, A.M., Pogorelov, S.A. & Lesovik, R.V. (2000). Gypsum waste in road construction. Concrete and reinforced in the third millennium. *Proceedings of the Intern. Scient. Conf.* Rostov-on-Don.
- Jarosinski, A. (1994). Properties of anhydrite cement obtained from apatite phosphogypsum. *Cement and Concrete Research, 24,* 99-108.
- Kaprielov, S.S., Sheinfeld, A.V. & Kardumian, G.S. (2010). New modified concrete. Moscow: Typography" Paradise.
- Kaprielov, S.S., Travush, V.I., Karpenko, N.I. & Kardumian, G.S. (2006). Modified concrete of new generation in the facilities of MIBC "Moscow-City". *Building Materials, 10*, 8-12.
- Lesovik, B.C., Pogorelov, S.A. & Strokova, V.V. (1999). Way Directional changes in the properties of gypsum binders. *Proceedings of the Novosibirsk State Architectural universiteta*, *2(4)*, 134-138.
- Lesovik, V.S. (2015). Man-made metasomatism in building materials. International collection of scientific papers "Building materials". Novosibirsk, 54-57.
- Lesovik, V.S. (2014). Geonics (Geomimetics) as a transdisciplinary field of research. *Higher education in Russia*, *3*, 77-83.
- Lesovik, V.S., Ginzburg, A.V. & Volodchenko, A.A. (2014). Building composites: present and future. *Concrete* and reinforced concrete - a look into the future: scientific works of the III All-Russian (International) Conference on Concrete and Reinforced Concrete. Moscow.
- Murtazaev, S.-A.Y., Lesovik, V.S., Bataiev, D.K.-S., Chernysheva, N.V., Saidumov, M.S. (2015a). Finegrainedcellular concrete creep analysis technique with consideration forcarbonation. *Modern Applied Science*, 9(4), 233-245.
- Murtazaev, S.-A.Y., Mintsaev, M.S., Saydumov, M.S. & Aliev, S.A. (2015b). Strength and strain properties of concrete, comprising filler, produced by screening of waste crushed concrete. *Modern Applied Science*, 9(4), 32-44.
- Olmez, H. & Yilmaz, V.T. (1988). Infrared study on the refinement of phosphogypsum for cements. *Cement and Concrete Research*, *18*, 449-454.
- Perianez, R. (2005). Measuring and modeling temporal trends of 226 Ra in waters of a Spanish estuary affected by the phosphate industry. *Marine Environmental Research, 60,* 453-456.
- Rzeczycka, M., Mycielski, R., Kowalski, W. & Gaiazka, M. (2001). Biotransformation of phosphogypsum in media containing different forms of nitrogen. Acta Microbiol. Polon, 50(3/4), 281-285.
- Singh, M. (2002). Treating waste phosphogypsum for cement and plaster manufacture. *Cement and Concrete Research*, *32*, 1033-1038.
- Singh, M. (2003). Effect of Phosphates end Fluoride Impurities of Phosphogypsum on the Properties of Selenite Plaster. *Cement and Concrete Research*, 33, 1363-1369.